



## BARISTA T

A product incorporating latest-generation technology. Multi-group. Complete PID control. Highly energy efficient. A range of very competitive, top-quality technologically advanced coffee machines.

After the creation of our Big Dream model, in which we have changed a technical criterion used for more than 100 years (using stainless steel instead of copper and brass), we wanted to continue creating unique products. A product that would also mark a turning point in the industry.



Multi-group (separate) technology with PID control. High professional-grade performance: Thermal stability guaranteed (in continuous or intermittent use). High steam production (separate, high-volume boiler).



**Clean coffee**. Minimal metal migration to the beverage through the use of stainless steel.

EN16889 NICKEL (NI) <0.14 MG/KG LEAD (PB) <0.01 MG/KG

Complies with European regulation EN 16889




**Freshly Delivered** Water. Avoiding the use of standing, constantly reheated water to make the coffee. Without affecting the water's oxygen content, preserving its completeness and improving the coffee's taste. The water for each coffee comes directly from the mains supply, taking fresh, filtered water to the group.



Energy efficiency. One of the T Technology's key goals was to reduce the machine's energy consumption. It had to be a sustainable product. Improving on what was available. And we've done it. We deliver a 50% average saving compared with a traditional machine and 25% compared with other multiboiler machines.

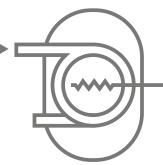


#### A cleaner, more stable and sustainable water management.



#### PREHEATING SYSTEM

We preheat the fresh water we use in each coffee.



#### THERMODYNAMIC GROUP

With PID control, double heating element and thermal covers. Maximum stability.



#### **SOFTWARE** (algorithm Pid)

Maintains thermal stability throughout the system. We do not offer a fixed temperature in each group, the temperature is adapted to the working conditions.



## A REAPPRAISAL OF TRADITION. SUSTAINABLE ENGINEERING.

### From E-61 technology to T

First, society changes. Neither manufacturers nor engineers nor industrial engineers invent new needs. It is society that demands products that are more sustainable with improved energy efficiency, easier to use and longer-lasting.

In these new times, it is the professional barista who demands innovative products without compromising the espresso's

At Ascaso, our team of engineers has spent years working to differentiate and perfect our espresso coffee machines. And this has led us to reappraise our approach to tradition. To ground our projects on sustainable engineering.

In the '60s, the development of the E-61 group brought innovation to the espresso world. It was an instant success and became one of the most widely used systems in the history of espresso coffee Even today, many manufacturers still use it or work with its principles.

But, almost 60 years later, we needed to look for a new technology that addressed the shortcomings of the old.







## **BARISTA T ZERO**



1GR Black or White



1GR Black&Wood



1GR White&Wood



2GR Black or White 2GR B or W Compact (56cm)



2GR Black&Wood 2GR B&W Compact (56cm)



2GR White&Wood 2GR W&W Compact (56cm)



Barsita T 3GR Black or White



3GR Black&Wood



3GR White&Wood

## **BARISTA T ONE**



1GR Black or White



1GR Black&Wood



1GR White&Wood



2GR Black or White



2GR Black&Wood



2GR White&Wood



Barsita T 3GR Black or White



3GR Black&Wood



3GR White&Wood

# **BARISTA T PLUS**



2G Compact (56cm)

Only mod. Zero and Plus

- Dynamic preheating (coffee groups).
  - Energy efficient (-50%).
  - High performance volumetric pump. Constant pressure even after a prolonged and simultaneous use of more groups
  - Powerful steamer (10 mm anti-lime scale tube. Stainless Steel. Cool touch).
  - High-precision filters in AISI 304 stainless steel.
  - Active cup warmer. (Plus model)
  - Designed for baristas: joystick steam controls, LED in work area, 5 volume selections, Pid controls...
  - Different colours and customization options.

- Main features
- Multi Group technology (on/off by group). • Professional Thermodynamic Groups.
- Independent steam boiler. Stainless steel Aisi • 316. Extremely sturdy. Large capacity.
- Independent and regulable electronic • temperature control for each group.
- External Pid control (0,1°C) for each group • and steam boiler.
- External timer for each group. .
- Digital Display in each group. Multiple • functions. Total control.
- Thermal lagging on steam boiler and groups.
- Thermal stability (+/- 0.5°C). •







2 GR Compact (56cm)



2 GR (70cm)



























# BARISTA T PLUS











Black & Wood





2 GR Compact (56cm)

2 GR (70cm)



**GSCGSO** BARCELONA





**dscaso** Barcelona

# BARISTA T PLUS



\*Back light (option). Customization options

## DESIGN



Work area light. (on/off switch)

#### Steam and water wands. Stainless steel. Multidirectional to 360°. The steam wand is anti-lime scale and remains cool to the touch reducing the risk of contact burns.

the touch, reducing the risk of contact burns. Milk build-up is reduced to a minimum, making for easy cleaning.

Steam outlets. Special design. The rounded edges, the smooth lines and four tangential outlets all mean creamy coffee every time.



4 outlets 1,2mm (1,6mm optional).

The stick facilitates use and improves control. A smooth, intuitive 'natural' movement makes it easy to use and control.

0UC

NC

bur

#### Steam/water knobs.

Over-sized, innovative shape with a pleasant feel. Non-slip grip.



#### Inox tray.

Easy to clean with thin wire tray so as not to dirty the bottoms of the cups.



**dscdso** Barcelona

## DESIGN

#### Ergonomic filter holder handle.

Thanks to its ergonomic design, it has a strong yet pleasant feel. Non-slip grip handle. It is tilted 10° for ease of use, while the horizontal placement of the filter holder in the delivery group ensures perfectly pressed coffee grounds.





The filter holder is one of the most heavily used parts of the machine. It is important that the design facilitates the barista's work.

We focused on various aspects of the handle:

Designed to adapt to the palm of the hand, conveying a pleasant sense of strength and safety in use.

The 10° tilt facilitates its use, allowing the hand to adopt a natural position. Horizontal resting position of the filter

holder for perfect tamping of the ground coffee.

Coffee spouts. Thanks to the closing system these are always positioned centrally, making assembly and dismantling safe and easy.

Back-lit button pad.
5 options. Automatic cleaning cycle.



Gicar flowmeter (protected).



 R.P.M. motors. High quality and power. (150W-1gr / 165W-2gr / 265W-3gr). Internal.



#### High-precision pressure gauge.

Double reading gauge. It allows to control at the same time the boiler pressure and the pump pressure.



Professional aluminium tamper.



#### SAFETY

- Static relay or contactor.
  - . . . . . .
  - High-quality heat-resistant wiring.
- Electronic self-regulating boiler water level.
- $\checkmark$  Safety thermostat if the boiler is empty.
- Tap to empty boiler.



BARCELONA

## **STAINLESS STEEL:** A REMARKABLE MATERIAL

### Energy & Efficient

We guarantee a saving 50% compared to a single boiler traditional coffee machine.

- Use of electronically controlled thermodynamic coffee groups (instead of boilers or systems with repeatedly heated water). Focused on conserving energy by heating the extraction water only.
- Electronic temperature management. Computer software and high-precision sensors that manage the system automatically. The heating element only operates when necessary and only for as long as required. It allows 'smart' control, with a much lower energy consumption than other systems on the market.
- **PID Control** in all the coffee boilers and the steam boiler. All the boilers are controlled by a PID system, featuring electronic thermostats that are much more precise and act much faster than the traditional mechanical pressure gauge system.
- The **Multi-Group System** means that power is only used by the part of the machine in use at any time. Each group can be turned off or on independently. If the group is turned off, it reaches operating temperature in 1 minute.
- **Thermal lagging** made from high-tech material for coffee and steam boilers. Thermal lagging notably increases the quality of the coffee machine and the energy-efficient. Unit is thermally insulated from the rest of the machine.








Stainless steel AISI316 fittings





### Mechanical resistance

The mechanical resistance of copper is almost nil. Stainless steel has a high mechanical resistance.

### Anti-limescale

Stainless steel is the ideal material to avoid the build-up of lime scale deposits.

Filter holder after 115,000 services (35° water hardness) Lime adheres to the brass.



### ∎ 100% F00D-SAFE

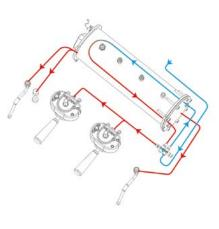
Its offers optimal corrosion resistance. It is an excellent choice from a hygiene point of view.

EN16889 NICKEL (NI) <0.14 MG/KG LEAD (PB) <0.01 MG/KG

Inox AISI316 rotary pump High-quality Incoloy®800 stainless steel heating element



### Multi-Group System



The multi-group technology is based on coffee groups and a steam boiler that work completely independently. Each group and boiler have their own autonomous heating system, safety device and precise electronic temperature control.

### **PID Control**

(PID) (Proportional Integral Derivative) Easy and optimal temperature regulation lets you select the appropriate extraction process for each coffee, producing excellent results.

Our system offers a precision of 0.5°C which considerably reduces any heat fluctuations within the coffee group. The barista simply

has to select the desired temperature and Barista T will do the rest.



To do so, Barista T has triple temperature control:

### **1**. Pre-heating/temperature of the water entering the coffee group.

### **2**. Control of the temperature of each coffee group (PID).

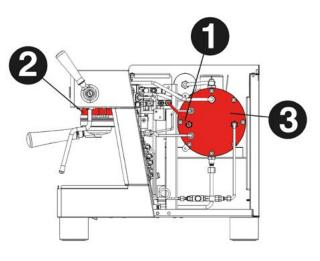
Each group is completely independent and easy to control by the general or individual display (precision of 0.1°C).

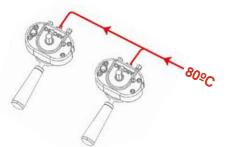


### **3**. Control of the steam boiler/water temperature (PID)

#### Advantages

- Aids energy saving.
- You can turn a group on or off independently.
- Standby function by group or for all the groups. Being independent, the power is only used for the parts of the machine you are using at that particular time.
- Excellent thermal stability.
- Excellent extraction quality for either small or large operating volumes. The quantity of steam does not influence the thermal stability of the coffee groups.
- High, consistent steam production (exclusive boiler)
- The machine can be adjusted to different types of coffees and roasts.
- Extra safety level. If there is a problem with one group, the others will continue working.







### Professional coffee group

#### New Thermodynamic Coffee Groups.

With a large thermal mass (lead free brass), heated with a separate professional-grade thermoblock (modern thermodynamic technology) in each group, with a temperature sensor that can be easily adjusted by the barista.

With thermal insulation on all surfaces. Focused on conserving energy by heating the extraction water only.

The coffee group is completely 'enveloped' by thermal cladding. Unique in the market.

Thermal stability. Energy efficiency.

1, 2 or 3 groups independent of each other and independent of the steam production steam and water boiler.



- **Clean water**. Here it is constantly renewed and clean for every coffee. As the water does not stand in the boiler, being constantly re-heated, quality is not affected.
- **Thermal stability**. Quality in cup. Thanks to its high capacity and internal pipe measuring over a metre long. Optimised with electronic temperature control.
- **100% food-safe**. AISI 316 stainless steel water circuit.
- **Less limescale build-up**. Easyto-clean stainless steel circuit reduces limescale build-up.

### Independent steam boiler in AISI 316 stainless steel

Manufactured in 100% **AISI 316** stainless steel.

Plasma-welded both inside and out.

**Extremely sturdy**: Boiler thickness: 2.5 mm / Lid thickness: 10 mm

In addition, with more than **9 kg of thermal mass** in very thick AISI 316 stainless steel it provides exceptional thermal stability. This means that the steam pressure is kept constant and it uses less energy while at the same time maximising steam production.

Lime scale hardly ever adheres to stainless steel. This makes cleaning much simpler and means repairs are a thing of the past.

Our boilers (coffee and steam) include a **thermal sleeve** which reduces the machine's consumption by up to 35%.



### Quality taps

#### 936 0.0.0 ■ Steam and water taps. Guaranteed long useful life. Brass "lead free". 1 DO Solenoid valvefed hot water. Plus model. Backlit Exclusive steam nozzle. Plus stainless steel model. switch. Its ergonomic design has been tested by professional baristas. Safety switch per group. Plus model. Backlit stainless steel switch. 935 924 888 888 AAAAAA

### Electronic technology

 High-quality electronic components.



### Double display per group



#### Display 1

- Independent electronic temperature control for the coffee group (PID). On/Off per group.
- Independent electronic temperature control for the steam boiler (PID). Independent On/Off.
- Counter (number of coffees, total and partial).
- Programmable pre-infusion (0 to 5 seconds). Precision 0,1 seconds. All selections adjustables.
- Pid parameters control (only technicians).
- Mutiple Alarms display.

#### Display 2

Coffee dose timer.



#### 3 ways solenoid


Perfect dry doses. No leackaging. No over pressure. Made of unleaded brass + stainless steel AISI316.



Cup warmer. Plus model. (on/ off switch) Accessory that guarantees electric cup warming, with a direct heat source. This is required where the boiler is insulated.



Cutting-edge cup warmer (minimum consumption: 50 W).





Barista T incorporates the industry's latest technology, in regard to both hardware and software.





With stainless steel internal components there is no migration of heavy metals to the coffee infusion.



Energy savings of 50% compared to a traditional machine.

Freshly Delivered Water. Avoiding the use of standing, constantly reheated water to make the coffee.



25

# **TECHNICAL DATA**

IEUHNIUAL DAIA			
	1GR	2GR	3GR
W/h/d dimensions (mm)	440/450/540	700/475/535	920/475/535
COMPACT W/h/d dimensions (mm)		560/475/535	
Boiler power (230 v)	1200W 50-60Hz	3500W 50-60Hz	3500W 50-60Hz
Coffee group power (w)	1000	1000 x 2	1000 x 3
Weight (kg)	40	71	93
Steam boiler capacity (I)	5	8	8
Steam	1	2	2
Water	1	1	1
Dynamic pre-heating	•	•	•
Adjustable feet	•	•	•
Pump/boiler pressure double gauge	•	•	•
Rotary pump motor (2001)	•	•	•
Filter holder 1 coffee/2 coffees	1/1	1/2	1/3
Electronic autolevel	•	•	•
Boiler drain valve	•	•	•
Empty valve/safety valve	•	•	•
Volumetric dosing	•	•	•
Barista lights	•	•	•
Heating element & rotary pump stainless	•	•	•
Coffee temperature pid control (0,1 <sup>o</sup> c precision)	1ºC	1ºC	1ºC
Steam temperature pid control (1ºc precision)	No. By Sirai	No. By Sirai	No. By Sirai
Digital multifunction display			
Pre-infusion	Adjustable On/ Off + 4 sec.	Adjustable On/ Off + 4 sec.	Adjustable On/ Off + 4 sec.
Group extra heating element			
Coffee group insolation			
Hot water with solenoid			
Steam boiler insulation			
Joy-stick taps			
Water temperature control (internal)			
Safety switch per group			
Active cupwarmer			
Wood accessories			
Chromed foots. Great thickness			

1GR     2GR     3GR     1GR     2GR     3GR       440/450/540     700/475/535     920/475/535     3500W 50-60Hz     1000 x 2     1000 x 3     1000     1000 x 2     1000 x 3       400     71     93     40     71     93     40     71     93     5     8     8     5     8     8     5     8     8     5     8     8     5     8     8     5     8     8     6		Barista T One			Barista T Plus	
1200W 50-60Hz     3500W 50-60Hz     3500W 50-60Hz     1200W 50-60Hz     3500W 50-60Hz     3500W 50-60Hz     3500W 50-60Hz     3500W 50-60Hz     1000 x 2     1000 x 3       1000     1000 x 2     1000 x 3     1000     1000 x 2     1000 x 3       40     71     93     40     71     93       5     8     8     5     8     8       1     2     2     1     2     2       1     1     1     1     1     1       40     71     93     40     71     93       5     8     8     5     8     8       1     2     2     1     2     2       1     1     1     1     1     1       6     6     6     6     6     6       11/1     1/2     1/3     1/1     1/2     1/3       6     6     6     6     6     6     6       11/1     1/2	1GR	2GR	3GR	1GR	2GR	3GR
1200W 50-60Hz     3500W 50-60Hz     3500W 50-60Hz     1200W 50-60Hz     3500W 50-60Hz     1000 x 3       1000     1000 x 2     1000 x 3     1000     1000 x 2     1000 x 3       40     71     93     40     71     93       5     8     8     5     8     8       1     2     2     1     2     2       1     1     1     1     1     1       40     71     93     40     71     93       5     8     8     5     8     8       1     2     2     1     2     2       1     1     1     1     1     1       6     6     6     6     6     6       11/1     1/2     1/3     1/1     1/2     1/3       6     6     6     6     6     6     6       11/1     1/2     1/3     1/1     1/2     1/3     6     6 </td <td>440/450/540</td> <td>700/475/535</td> <td>920/475/535</td> <td>440/450/540</td> <td>700/475/535</td> <td>920/475/535</td>	440/450/540	700/475/535	920/475/535	440/450/540	700/475/535	920/475/535
1000     1000 x 2     1000 x 3     1000     1000 x 2     1000 x 3       40     71     93     40     71     93       5     8     8     5     8     8       1     2     2     1     2     2       1     1     1     1     1     1       •     •     •     •     •     •       •     •     •     •     •     •       •     •     •     •     •     •     •       •     •     •     •     •     •     •     •       •					560/475/535	
40   71   93   40   71   93     5   8   8   5   8   8     1   2   2   1   2   2     1   1   1   1   1   1     •   •   •   •   •   •     •   •   •   •   •   •     •   •   •   •   •   •     •   •   •   •   •   •     •   •   •   •   •   •   •     •   •   •   •   •   •   •   •     •	1200W 50-60Hz	3500W 50-60Hz	3500W 50-60Hz	1200W 50-60Hz	3500W 50-60Hz	3500W 50-60Hz
5     8     8     5     8     8       1     2     2     1     2     2       1     1     1     1     1     1       •     •     •     •     •     •       •     •     •     •     •     •       •     •     •     •     •     •       •     •     •     •     •     •       •     •     •     •     •     •       •     •     •     •     •     •     •       1/1     1/2     1/3     1/1     1/2     1/3     •     •     •     •       •     •     •     •     •     •     •     •     •     •     •       1/1     1/2     1/3     1/1     1/2     1/3     •     •     •     •     •     •     •     •     •     •     •     •     • <td>1000</td> <td>1000 x 2</td> <td>1000 x 3</td> <td>1000</td> <td>1000 x 2</td> <td>1000 x 3</td>	1000	1000 x 2	1000 x 3	1000	1000 x 2	1000 x 3
1   2   2   1   2   2     1   1   1   1   1   1     •   •   •   •   •   •     •   •   •   •   •   •     •   •   •   •   •   •     •   •   •   •   •   •     •   •   •   •   •   •     •   •   •   •   •   •     •   •   •   •   •   •   •     •   •   •   •   •   •   •   •     •	40	71	93	40	71	93
1   1   1   1   1   1   1     •   •   •   •   •   •   •   •     •   •   •   •   •   •   •   •   •     1/1   1/2   1/3   1/1   1/2   1/3   •   •   •     1/1   1/2   1/3   1/1   1/2   1/3   •   •   •     1/1   1/2   1/3   •   •   •   •   •   •     1/1   1/2   1/3   •	5	8	8	5	8	8
1/1   1/2   1/3   1/1   1/2   1/3     1/1   1/2   1/3   1/1   1/2   1/3     •   •   •   •   •   •     •   •   •   •   •   •     •   •   •   •   •   •     •   •   •   •   •   •     •   •   •   •   •   •     •   •   •   •   •   •   •     •   •   •   •   •   •   •   •   •     •	1	2	2	1	2	2
100% adjustable   100% adjustable	1	1	1	1	1	1
100% adjustable   100% adjustable	•	•	•	•	•	•
100% adjustable   100% adjustable	•	•	•	•	•	•
100% adjustable   100% adjustable	•	•	•	•	•	•
100% adjustable   100% adjustable	•	•	•	•	•	•
	1/1	1/2	1/3	1/1	1/2	1/3
	•	•	•	•	•	•
	•	•	•	•	•	•
	•	•	•	•	•	•
	•	•	•	•	•	•
	•	•	•	•	•	•
	•	•	•	•	•	•
	•	•	•	•	•	•
	•	•	•	•	•	•
	•	•	•	•	•	•
•   •						
•   •	•	•	•	•	•	•
	•	٠	•	•	•	•
		•	•	•	•	•
				٠	٠	٠
				•	•	•
				•	•	٠
•     •     •       •     •     •     •       •     •     •     •				٠	•	٠
• • •				•	•	•
• • •				•	•	•
				•	•	•



## tradition & future Since 1962 in the espresso world

Endeavour, determination, passion and a love of work. These have been our values for over 57 years. Today, each and every one of the people who work in this firm does so with the same will and enthusiasm.





(34) 93 475 02 58 ascaso@ascaso.com www.ascaso.com

Coneixement 1, Pol. Ind. GavaPark - 08850 - Gavá - Barcelona - Spain



Technical specifications and models can change without notice. Las especificaciones técnicas y los modelos pueden cambiar sin notificación.